

REXTON





INTRODUCTION





Rexton is a large SUV that has been designed to deliver more in every respect. More presence. More prestige. More strength. More safety. More style. More space. More value. Styled inside and out with graceful detailing that complements its rugged off-road capability, it looks and feels an intriguing blend of capable workhorse that can carry, pull and wallow through mud whilst cosseting its passengers beyond expectation.

INTRODUCTION



INTRODUCTION



K30

There's entry level. And there's entry level Rexton. K30 comes bristling with spec, engineered as standard. There are LED lights all round, a sumptuous interior plus a high tech 12.3" infotainment unit. It's Rexton. But practical, economical, affordable Rexton.



Drivetrain

- Power: 202-PS
- Torque: 441-Nm
- 8-speed automatic transmission

Exterior

- 18" diamond cut alloys
- Side steps
- Smart powered tailgate
- Smart-key system with window control & auto closing function

MODELS

- 2.2L diesel engine
- Selectable 4x4 with low ratio

- Full LED headlamps
- Privacy glass: rear door, quarter & tailgate

Interior & Connectivity

- 7 seats
- 12.3" full digital instrument cluster
- Luxury faux leather seats
- Electric adjustable driver & front passenger seats
- Heated front & rear seats
- Ventilated front seats
- Automatic dual-zone air-conditioning
- Heated steering wheel
- 12.3" smart audio screen with rear-view camera, Bluetooth connectivity, TomTom navigation
- Apple Car Play & Google Android Auto

Safety

- 9-airbags
- Smart safety features: Autonomous Emergency Braking, Safety Distance Alert, Lane Departure Warning, Front Vehicle Start Alert, Speed Limit Warning, Smart High Beam, Trailer sway control

K40

Step up from Rexton K30 to the K40 - This luxurious specification builds on the K30 by offering exceptional Nappa leather upholstery, LED cabin mood lighting and a full suite of safety features.



Drivetrain

- Power: 202-PS
- Torque: 441-Nm
- 8-speed automatic transmission

Exterior

- 18" diamond cut alloys
- Side steps

- Smart-key system with window control & auto closing function
- LED cabin mood lighting
- Touch sensing front door handles

MODELS

- 2.2L diesel engine
- Selectable 4x4 with low ratio

- Full LED headlamps
- Smart powered tailgate
- Privacy glass: rear door, quarter & tailgate

Interior & Connectivity

- 7 seats
- 12.3" full digital instrument cluster
- Premium nappa leather seats
- Electric adjustable driver & front passenger seats
- Heated front & rear seats
- Ventilated front seats
- Automatic dual-zone air-conditioning
- Heated steering wheel
- 12.3" smart audio screen with rear-view camera, Bluetooth connectivity, TomTom navigation
- 3D around view camera monitoring system
- Apple Car Play & Google Android Auto
- Stainless steel and illuminated door sill finishers

Safety

- 9-airbags
- Smart safety features: Autonomous Emergency Braking, Safety Distance Alert, Lane Departure Warning, Front Vehicle Start Alert, Speed Limit Warning, Smart High Beam, Trailer sway control
- Additional smart safety features: Blind Spot Detection Warning, Rear Cross Traffic Warning

K50

The K50 exudes luxury at the highest level. Featuring all of K40 assets, the K50 adds striking 20" alloys, a sunroof and air conditioning all the way through to the 3rd row of seats. Perhaps the most lavish offering of all, is its upgraded Nappa leather and suede seat upholstery combination for ultimate opulence.



Drivetrain

- Power: 202-PS
- Torque: 441-Nm
- 8-speed automatic transmission

Exterior

- 20" bright finished alloys
- Side steps

- Smart-key system with window control & auto closing function
- LED cabin mood lighting
- Touch sensing front door handles
- Metallic/Pearl paint as standard
- Rear passenger door sunblinds
- Power sunroof



*Only avaliable for K50 spec

MODELS

- 2.2L diesel engine
- Selectable 4x4 with low ratio

- Full LED headlamps
- Smart powered tailgate
- Privacy glass: rear door, quarter & tailgate

Interior & Connectivity

- 7 seats
- 12.3" full digital instrument cluster
- Driver seat memory function
- Quilted premium nappa leather and suede seat upholstery
- Electric adjustable driver & front passenger seats
- Heated front & rear seats
- Ventilated front seats
- Automatic dual-zone air-conditioning
- Heated steering wheel
- 12.3" smart audio screen with rear-view camera, Bluetooth connectivity, TomTom navigation
- 3D around view camera monitoring system
- Apple Car Play & Google Android Auto
- 9-airbags
- Third row air conditioning
- Stainless steel and illuminated door sill finishers

Safety

- 9-airbags
- Smart safety features: Autonomous Emergency Braking, Safety Distance Alert, Lane Departure Warning, Front Vehicle Start Alert, Speed Limit Warning, Smart High Beam, Trailer sway control
- Additional smart safety features: Blind Spot Detection Warning, Rear Cross Traffic Warning

COLOUR AND TRIM

Rexton comes in a range of elegant colours, from Atlantic Blue to Grand White, Silent Silver, Elemental Grey and Space Black all available with a sophisticated Ash Black interior – the choice is yours.



Grand White

Elemental Grey

Atlantic Blue

MODELS

Space Black

Marble Grey*

Ice White*

*Only available for K50 spec

DIMENSIONS

Every angle and detail designed with the best driving experience in mind. Whether parked curbside, on the driveway or in the garage, our size guide will help you plan for work, rest and play.



MODELS



- 1,960 mm --



TORQUE OF THE TOWN, AND COUNTRY

2.2L e-XDi220 diesel engine

420Nm at 1600-2600rpm provides tons of low-end torque for effortless cruising whatever the conditions, whatever the load. Highly efficient, this quiet power unit offers progressive acceleration from a standing start.

Max Power	Max Torque
202PS	441Nm
3,800rpm	1,600-2,600rpm

Rexton has almost endless pulling power. Whether you're towing a classic horsebox or a double axle caravan, Rexton has got what it takes.



DRIVETRAIN



8-speed automatic transmission with shift-by-wire

The new 8-speed, electronically controlled shiftby-wire automatic transmission delivers an efficient response, shifting between ratios smoothly and quietly.



Drive mode selector

The automatic transmission features selectable drive modes (NORMAL / SPORT / WINTER) for safe driving and a customisable driving experience.

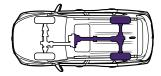


DRIVETRAIN

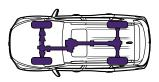
PART-TIME 4WD

Whether the challenge is snow or ice, extreme off-road terrain or towing a 3.5 tonne trailer, Rexton has the muscle and intelligence to handle it all.

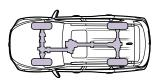
Part-time four-wheel drive allows the driver to choose when to activate the system, depending upon changing conditions on or off the road. There is the choice of high range 4x4 for slippery conditions or low range for when the going gets really tough.



2WD high range



4WD high range



4WD low range



Hill start assist



Hill descent control



AUTHENTIC, ELEGANT GOOD LOOKS

Rexton says bold. Rexton shouts confident. Complemented by clever flourishes of design-led sophistication. It looks good. It drives better



Crystal clear LED headlamps

Smart, sharp, intelligent LED headlamps combined with white LED positioning lights which change to orange for use as indicators.



Sleek, aerodynamic door mirrors

Moulded, electronic door mirrors with integrated turn indicators and puddle lights give perfect rear vision.



All-new radiator grille

Big, imposing, proud and distinctive. The radiator grille is unmistakeable in a rear-view mirror.

EXTERIOR DESIGN

Alloy wheels

K30 & K40 come with beautiful 18"





EXTERIOR DESIGN

FEATURES

Unashamedly muscular, yet sporty, latent and ready-to go. A hint of twin tailpipes lend an adventurous, impudent finishing touch.



Full LED combination lamp



Rear bumper and skid plate



Sunroof

LITTLE TOUCHES, BIG CAR

Smart key Once the key fob is detected the driver's door can be opened with a button and the car started by push button allowing the fob to stay in your pocket or bag.



Park assist system Rexton features front and rear parking sensors to add audible assistance to parking in tight spaces.

EXTERIOR DESIGN





Clean-sill door

The sill covers the bottom of the door, so your clothes are protected when getting in or out of the vehicle.



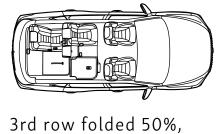
Touch sensing door handles

Keep your key in your pocket. Doors can be opened with just a touch or a gentle grip.



UNASHAMEDLY XXXL





INTERIOR & CONNECTIVITY

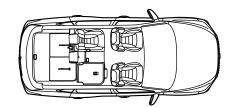


Rexton is roomy. Rexton is big. The rear cargo space is simply cavernous.

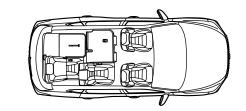
With the rear seats down there are almost 2000 litres of usable space. And with a smart power tailgate it all opens up before you as you approach with an intelligent key fob.

Seating configurations for 7-seater

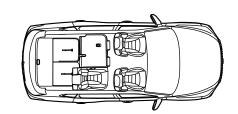
2nd row folded flat 40% (777L)



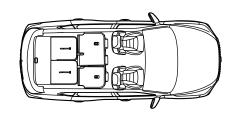
3rd row flat, 2nd row 40% flat (1,201L)



3rd row folded 50%, 2nd row folded flat 60% (1,029L)



3rd row flat, 2nd row 60% flat (1,477L)



3rd row flat, 2nd row 100% flat (1,806L)



Easy entry passenger walkin feature adjusts passenger seat down and forward



Third row air conditioning



Dual-zone air conditioning



Rear 12v power outlet & 2 x USB chargers



Double cup holder with sliding cover and 2 x USB chargers



Illuminated stainless steel door sill protector

INTERIOR & CONNECTIVITY

INTERIOR DESIGNED

In Korea, attention to detail counts for everything. The Rexton is packed with tiny added extras which bring a smile to your face and just a little joy.



THOUGHTFUL TOUCHES ABOUND


1 21

INTERIOR & CONNECTIVITY



A NEW LEVEL OF COMFORT

Rexton takes comfort to new levels. High quality elegantly quilted Nappa leather adorns easily accessible seating.



DRIVER INTEL





12.3" Digital Cluster



Analogue

In-cluster navigation

When the user experience goes beyond just driving, data becomes crucial. You need facts fast. Rexton provides information with clarity and intelligence. The way you view it is up to you.



INTERIOR & CONNECTIVITY

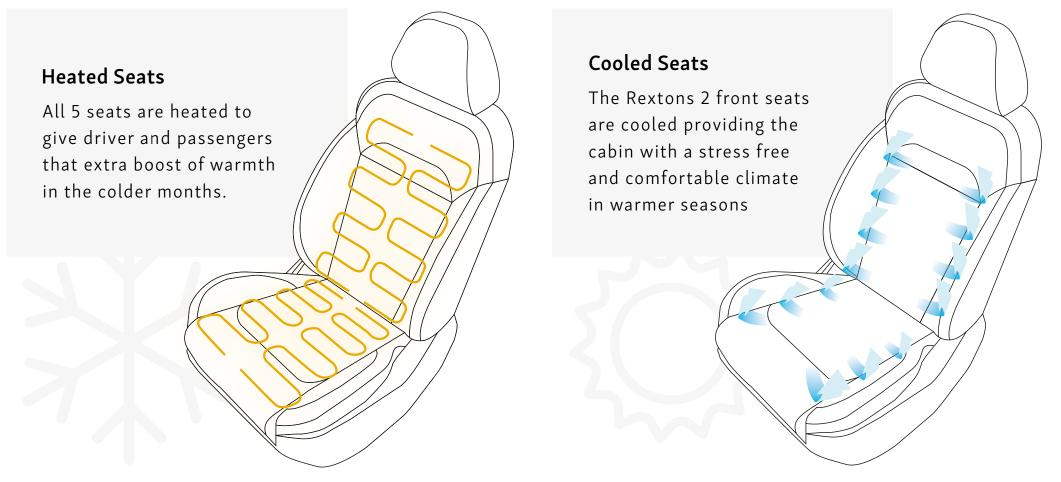


Heated Steering Wheel

IN COMFORT, IN HARMONY

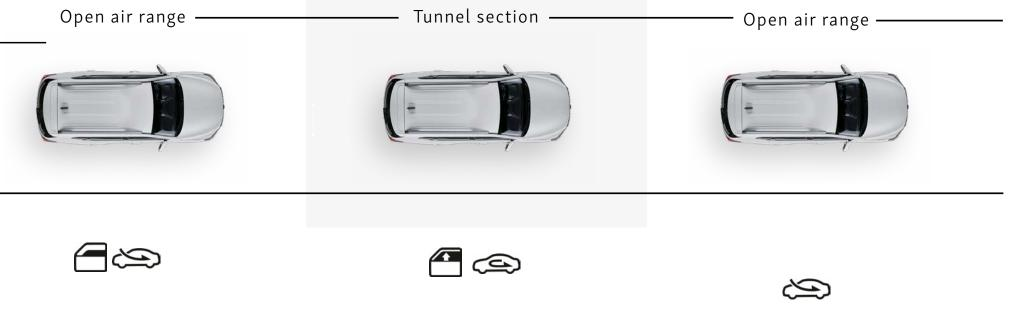
Koreans talk of 'Noon-Chi'. It's a phrase which means being in touch with the feelings of others and in harmony with your environment. Rexton has the 'Noon-Chi' you need for a comfortable, harmonious drive.

Heated Seats



A system that helps maintain clean cabin air by automatically switching to the internal air circulation mode when a vehicle enters a tunnel using navigation information.

Open air range





INTERIOR & CONNECTIVITY

Automatic internal circulation mode (Tunnel mode)



PROTECTING YOU AND YOURS

Safety is paramount. A shock absorbing crash zone protects passengers, the Ultra-rigid Quad frame delivers unsurpassed safety, and the exterior is designed to minimise injuries to pedestrians.



SAFETY

Advanced high-strength steel construction

The new Rexton is built on extremely strong foundations. Its body-on-frame construction is built using 1.5Gpa ultrastrength steel. In fact, 81.7% of the steel in the car's body uses high-strength, highdensity, high-tensile steel.

Trailer sway control

Driving stability is improved by automatic detection and stabilisation when the trailer begins to yaw or sway.



9-airbags

For maximum passenger protection on impact, the car is equipped with 9-airbags. The most in its class.

SMART SAFETY

Autonomous Emergency Braking

When a frontal collision is anticipated, this function automatically applies the brakes to prevent a collision.

Safety Distance Alert

Detects the distance to the vehicle ahead and warns the driver when a safe distance is not properly maintained.





Smart High Beam

Automatically lowers the high beams when an approaching vehicle is detected, making night-driving easier.

Lane Change-Collision and Blind Spot-Detection

Detects vehicles rapidly approaching from behind and flashes a warning light on the outside mirror, to alert the driver.


SAFETY

Lane Departure Warning

Notifies the driver when the forward camera detects an unintended lane departure by the vehicle.

Front Vehicle Start Alert

The system warns the driver when the front vehicle begins to move forward from a still position.



Rear Cross Traffic Warning

By using rear-corner radars, the system helps to prevent backing into cross traffic by alerting when vehicles are detected.

Speed Limit Warning

Detects an upcoming traffic sign, applies character recognition software to read it, and relays the icon to the infotainment display.



STANDARD EQUIPMENT

Exterior	К30	K40	K50
LED headlights including LED daytime running lights and LED indicators	~	\checkmark	\checkmark
LED front fog lights	\checkmark	\checkmark	\checkmark
LED rear lights including LED stop lights	\checkmark	\checkmark	\checkmark
Rear spoiler with high-mounted LED stop light	\checkmark	\checkmark	\checkmark
LED rear number plate light	\checkmark	\checkmark	\checkmark
LED combination rear fog lights and reversing lights	\checkmark	\checkmark	\checkmark
Automatic headlamps	\checkmark	\checkmark	\checkmark
Auto dipping headlights	\checkmark	\checkmark	\checkmark
Exterior front door puddle lamps	\checkmark	\checkmark	\checkmark
Front and rear parking sensors	\checkmark	\checkmark	\checkmark
Black & silver roof rails	\checkmark	\checkmark	\checkmark
Chrome trimmed statement grille	\checkmark	\checkmark	\checkmark
Side steps	\checkmark	\checkmark	\checkmark
Body coloured exterior door handles	\checkmark	\checkmark	\checkmark
Shark fin antenna	\checkmark	\checkmark	\checkmark
Stainless steel kick plates on front & rear doors	\checkmark	\checkmark	\checkmark
Convenience			
12.3″ full digital instrument cluster	\checkmark	\checkmark	\checkmark
Folding keys with remote keyless entry system	\checkmark	\checkmark	\checkmark
Keyless push button start	\checkmark	\checkmark	\checkmark
Smart-key system with window control & auto closing function	\checkmark	\checkmark	\checkmark
Glovebox with illumination & key lock	\checkmark	\checkmark	\checkmark
Electric windows (front & rear)	\checkmark	\checkmark	\checkmark

Convenience (Continued)	К30	K40	K50
Overhead console with touch-controlled LED cabin lamps	~	\checkmark	\checkmark
Driver easy access mode for passenger seat	\checkmark	\checkmark	\checkmark
Hydraulic & speed-sensitive power steering	\checkmark	\checkmark	\checkmark
Rain sensing wipers	\checkmark	\checkmark	\checkmark
Electrically operated & heated door mirrors	\checkmark	\checkmark	\checkmark
Automatic power folding door mirrors	\checkmark	\checkmark	\checkmark
Electro-chromatic rear-view mirror	\checkmark	\checkmark	\checkmark
Electronic cruise control	\checkmark	\checkmark	\checkmark
Programmable auto-dipping door mirrors			\checkmark
60:40 split & double folding 2nd-row seats with folding centre armrest	\checkmark	\checkmark	\checkmark
50:50 split-folding 3rd-row seats	\checkmark	\checkmark	\checkmark
Remote central locking	\checkmark	\checkmark	\checkmark
Automatic door locking system	\checkmark	\checkmark	\checkmark
Solar and noise-control windscreen	\checkmark	\checkmark	\checkmark
Variable rear boot shelf	\checkmark	\checkmark	\checkmark
Illuminated sun visor with sliding extension	\checkmark	\checkmark	\checkmark
Contour floor mats	\checkmark	\checkmark	\checkmark
Touch sensing front door handles		\checkmark	\checkmark
Electronic parking brake with auto hold	\checkmark	\checkmark	\checkmark
Rear passenger door sunblinds			\checkmark
Front door courtesy lamp	\checkmark	\checkmark	\checkmark
Smart powered tailgate	\checkmark	\checkmark	\checkmark
Power sunroof			\checkmark
Rear parking camera	\checkmark	\checkmark	\checkmark
3D around view camera monitoring system		\checkmark	\checkmark

STANDARD EQUIPMENT

Climate and heating	К30	K40	K50
Automatic dual-zone air conditioning	\checkmark	\checkmark	\checkmark
Automatic de-misting system	\checkmark	\checkmark	\checkmark
Air vents for rear seat passengers	\checkmark	\checkmark	\checkmark
Cabin air quality control system	\checkmark	\checkmark	\checkmark
Automatic internal air recirculation mode (Tunnel mode)	\checkmark	\checkmark	\checkmark
Third row air conditioning			\checkmark
In car entertainment			
12.3" navigation & smart audio system	\checkmark	\checkmark	\checkmark
TomTom [®] navigation	\checkmark	\checkmark	\checkmark
Steering wheel mounted audio controls	\checkmark	\checkmark	\checkmark
Apple CarPlay and Google Android Auto	\checkmark	\checkmark	\checkmark
Bluetooth telephone connectivity	\checkmark	\checkmark	\checkmark
DAB radio	\checkmark	\checkmark	\checkmark
Six speakers	\checkmark	\checkmark	\checkmark
Front USB & AUX ports	\checkmark	\checkmark	\checkmark
Rear cabin talk and sleep mode		\checkmark	\checkmark
12V & double USB sockets in rear of centre console	\checkmark	\checkmark	\checkmark

Comfort	К30	K40	K50
Luxury TPU leather seat	\checkmark		
Premium nappa leather seats		\checkmark	
Premium nappa leather seats with suede inserts			\checkmark
Suede accents to front door trims and dash			\checkmark
8-way power-adjustable driver's seat	\checkmark	\checkmark	\checkmark
6-way power-adjustable front passenger seat	\checkmark	\checkmark	\checkmark
Drivers seat 4-way power lumbar	\checkmark	\checkmark	\checkmark
Driver seat memory function			\checkmark
Heated & ventilated front seats	\checkmark	\checkmark	\checkmark
Heated rear seats	\checkmark	\checkmark	\checkmark
Height & reach adjustable steering wheel	\checkmark	\checkmark	\checkmark
Leather covered D-cut steering wheel	\checkmark	\checkmark	\checkmark
Heated steering wheel	\checkmark	\checkmark	\checkmark
Front seatbelt height adjustment	\checkmark	\checkmark	\checkmark
Privacy glass: rear doors, quarter windows & tailgate	\checkmark	\checkmark	\checkmark
LED cabin mood illumination & illuminated front-door sill finishers		\checkmark	\checkmark
Height adjustable front headrests	\checkmark	\checkmark	\checkmark
Front centre console with armrest	\checkmark	\checkmark	\checkmark
Tinted glass	\checkmark	\checkmark	\checkmark

STANDARD EQUIPMENT

Safety and security	K30	K40	K50
High-strength-steel construction	\checkmark	\checkmark	\checkmark
Ultra-rigid Quad Frame for greater strength	\checkmark	\checkmark	\checkmark
Electronic Stability Programme (ESP)	\checkmark	\checkmark	\checkmark
Active Rollover Protection (ARP)	\checkmark	\checkmark	\checkmark
ABS with Electronic Brakeforce Distribution (EBD)	\checkmark	\checkmark	\checkmark
Brake Assist System (BAS)	\checkmark	\checkmark	\checkmark
Autonomous Emergency Braking (AEB)	\checkmark	\checkmark	\checkmark
Lane Departure Warning (LDW)	\checkmark	\checkmark	\checkmark
Traffic Sign Recognition (TSR)	\checkmark	\checkmark	\checkmark
Driver Attention Alert (DAA)	\checkmark	\checkmark	\checkmark
Front Vehicle Start Alert (FSVA)	\checkmark	\checkmark	\checkmark
Emergency Stop Signal (ESS)	\checkmark	\checkmark	\checkmark
Hill Start Assist (HSA)	\checkmark	\checkmark	\checkmark
Hill Descent Control (HDC)	\checkmark	\checkmark	\checkmark
Safety Distance Alert (SDA)	\checkmark	\checkmark	\checkmark
Rear Cross Traffic Warning (RCTW)		\checkmark	\checkmark
Traction control system (TCS)	\checkmark	\checkmark	\checkmark
Tyre pressure monitoring system (TPMS)	\checkmark	\checkmark	\checkmark
Tyre pressure monitoring system (TPMS)	\checkmark	\checkmark	\checkmark
Forward Collision Warning (FCW)	\checkmark	\checkmark	\checkmark
Lane Keeping Assist (LKA)	\checkmark	\checkmark	\checkmark
Trailer sway control (TSC)	\checkmark	\checkmark	\checkmark
Smart high beam (SBA)	\checkmark	\checkmark	\checkmark

Safety and security (continued)	K30	K40	K50
Airbag on/off switch (front passenger)	\checkmark	\checkmark	\checkmark
Dual airbags for driver & front passenger	\checkmark	\checkmark	\checkmark
Driver's & passenger's side airbags	\checkmark	\checkmark	\checkmark
Curtain airbags for front & rear seat passengers	\checkmark	\checkmark	\checkmark
Rear seat side airbags	\checkmark	\checkmark	\checkmark
Driver's knee airbag	\checkmark	\checkmark	\checkmark
Door impact beams for added protection from side collisions	\checkmark	\checkmark	\checkmark
Anti-theft alarm with immobiliser	\checkmark	\checkmark	\checkmark
Blind spot detection		\checkmark	\checkmark
Childproof safety locks	\checkmark	\checkmark	\checkmark
Front seatbelt pre-tensioners	\checkmark	\checkmark	\checkmark
2nd-row seatbelt with pre-tensioners & 3-point centre seatbelt	\checkmark	\checkmark	\checkmark
ISOFIX child seat anchorage to rear outer seats	\checkmark	\checkmark	\checkmark
Front and rear seatbelt reminder	\checkmark	\checkmark	\checkmark
Automatic speed sensing door locks	\checkmark	\checkmark	\checkmark
Speed limit warning	\checkmark	\checkmark	\checkmark
Steering column lock	\checkmark	\checkmark	\checkmark
Visual VIN plate	\checkmark	\checkmark	\checkmark
Wheels and tyres			
18" alloy wheels (diamond cut) with 225/60 tyres	\checkmark	\checkmark	
20" alloy wheels (bright finish) with 255/60 tyres			\checkmark
Tyre repair kit	\checkmark	\checkmark	\checkmark

TECHNICAL DATA

Engine and drivetrain	К30	K40	K50	
Drivetrain	Selectal	Selectable 4x4 with low ratio		
Engine capacity (cc)		2157		
Fuel		Diesel		
Engine configuration		4 cylinders		
Bore x stroke (mm)		86.2 x 92.4		
Compression ratio		15.5:1		
Transmission Detail	8 s	peed autom	atic	
Exhaust system		Catalyst		
Performance				
Maximum power (kW/rpm)		148.6/3800		
Maximum power (PS/rpm)		202/3800		
Maximum torque (Nm/rpm)	4	441/1600-2600		
Maximum torque (kg.m/rpm)	2	45/1600-2600		
Top speed (mph)		114		
0-62 mph acceleration (secs)		10.67		
Fuel consumption				
Fuel consumption: low mpg	24.1	24.1	23.9	
Fuel consumption: medium mpg	33.1	33.1	32.8	
Fuel consumption: high mpg	38.9	38.9	38.6	
Fuel consumption: extra high mpg	32.8	32.8	32.7	
Fuel consumption: combined mpg	32.9	32.9 32.9 32.6		
Emissions				
Emission standard	Euro VI	Euro VI	Euro VI	
CO2 emissions (g/km)	225	225	227	

Length (mm)		4850		
Wheelbase (mm)		2865		
Width including mirrors (mm)		1960		
Track: front/rear (mm)		1640		
Height including roof rails (mm)		1825		
Overhang: front/rear (mm)		895/1090		
Weight and capacities				
Gross vehicle weight (kg)		2950		
Kerb weight (kg)		2180		
Luggage space (litres) rear seat fully up		240		
Luggage space (litres) rear seat fully down		1806		
Max unbraked trailer load (kg)		750		
Max braked trailer load* (kg)		3500		
Towbar max load (kg)		145		
Fuel tank capacity (litres)		70		
Max. Roof Load (kgs)		75		
No. of Seats		7		
Turning Circle - Kerb to Kerb (metres)		11		
General				
Man Corrosion Perforation Guarantee - Years		6		
Manufacturers Paintwork Guarantee - Years		3		
Service Interval Frequency - Months		12		
Service Interval Mileage	12,500			
Standard manufacturers warranty - Mileage		100,000 miles		
Standard manufacturers warranty - Years		5-years		
Insurance group	37U	38U	39U	



MAKE YOUR REXTON UNIQUE

We have a range of accessories for all of our models that will make it a little more "you". How about adding a tow bar for transporting your caravan or horse box, or adding roof bars to add a spacious roof box for even more storage? We even have varying ways of transporting your bikes on the outside of your car - that way you keep the mud there too!



Bonnet protector

Dog guard



ACCESSORIES





Roof bars

To explore our full range of accessories for the Rexton, visit our website.

Fixed towbar



3-YEAR SERVICE PLANS

A KGM service plan will help maintain the warranty, prolong vehicle life, sustain vehicle performance and aid trouble-free motoring - giving peace of mind at a manageable monthly cost.

A KGM service plan covers new vehicles from registration**

and covers the following;



The vehicle's first 3-services

The vehicle's first M.O.T

2-years extended RAC roadside recovery



* Service plan payments for a term of 34-months.

** Service plans are also available on used vehicles however pricing will vary, please contact your local dealer for a quote.

AFTERCARE



AFTERCARE

CUSTOMER SERVICES

We care passionately about delivering outstanding customer service. Attention to detail is important, so any question you ask, we'll do our very best to answer it.

0333 444 1954

customerservices@kgm-motors.co.uk

KGM ASSISTANCE

All KGM new vehicles come with 12-months Roadside Assistance, providing you with the best level of customer care both in the UK and on Mainland Europe.

AFTERCARE





AFTERCARE

5-YEAR WARRANTY

It's reassuring to know that the Rexton range comes with a 5-year / 100,000-mile warranty. It's a Korean thing. When we promise something, we stick to it. If something goes wrong and it's definitely our fault, we fix it. Our customers like it, and they tell other people about it. So everybody's happy.





kgm-motors.co.uk

0333 444 1954

The information in this brochure is not binding and is subject to alteration. KGM reserves the right to change specifications at any time without notice. The colour and finishes reproduced in this brochure are subject to the limitations of the printing process and may vary from the actual colour and paint finish. This brochure does not constitute an offer of sale of any particular vehicle or specification. Please confirm exact specifications, prices and colour availability with your KGM dealer or check the KGM website. Warranty covers 5-years / 100,000-miles for Internal Combustion Engines Vehicles, or 7-years / 90,000-miles for Battery Electric Vehicles.